2017-2018 ALACTE Survey For Employers of New Teachers

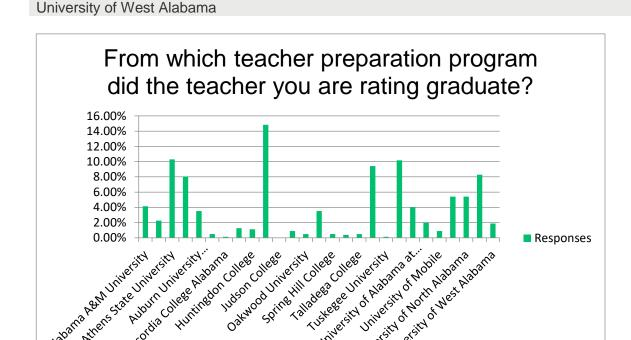
Please add any comments or feedback about the strengths and weaknesses of the teacher you are rating.

Answered 382 Skipped 542

2017-2018 ALACTE Survey For Employers of New Teachers

From which teacher preparation program did the teacher you are rating graduate?

Answer Choices Alabama A&M University Alabama State University Athens State University Auburn University Auburn University Montgomery Birmingham-Southern College Concordia College Alabama Faulkner University **Huntingdon College** Jacksonville State University Judson College Miles College Oakwood University Samford University Spring Hill College Stillman College Talladega College **Troy University** Tuskegee University University of Alabama University of Alabama at Birmingham University of Alabama in Huntsville University of Mobile University of Montevallo University of North Alabama University of South Alabama



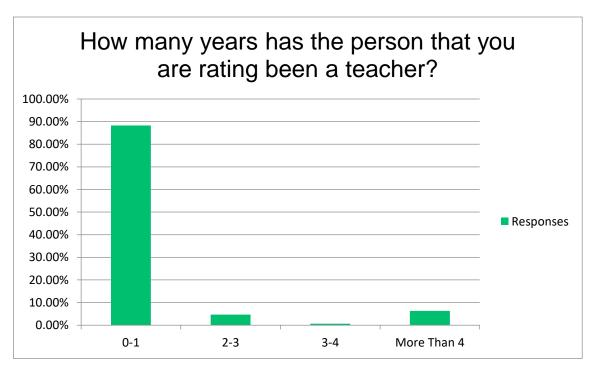
Answe

Re

Skippe

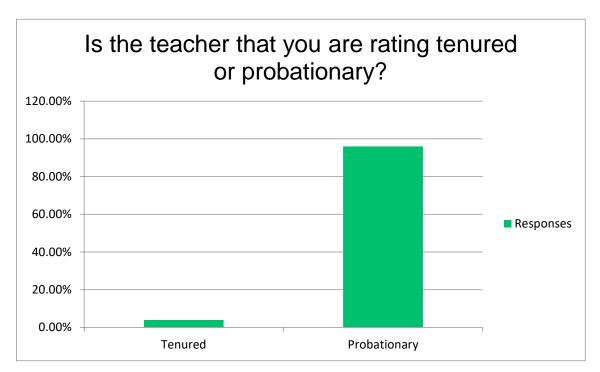
2017-2018 ALACTE Survey For Employers of New Teachers How many years has the person that you are rating been a teacher?

	Responses	
	88.31%	808
	4.70%	43
	0.66%	6
	6.34%	58
Answered		915
	Answered	88.31% 4.70% 0.66% 6.34%



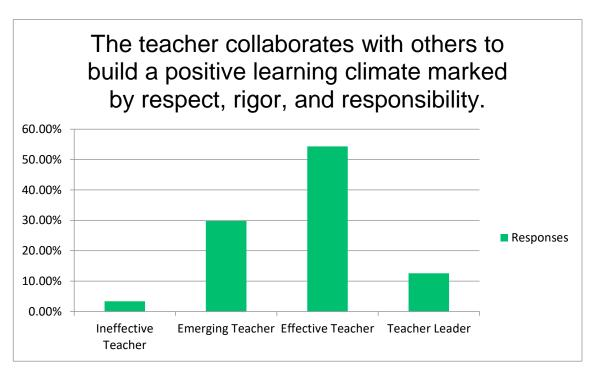
2017-2018 ALACTE Survey For Employers of New Teachers Is the teacher that you are rating tenured or probationary?

Answer Choices		Responses	
Tenured		3.96%	36
Probationary		96.04%	874
	Answered		910



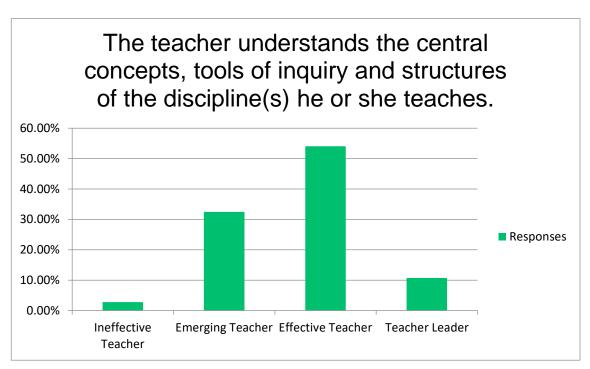
2017-2018 ALACTE Survey For Employers of New Teachers The teacher collaborates with others to build a positive learning climate marked by respect, rigor, and responsibility.

Answer Choices	Responses	
Ineffective Teacher	3.35%	28
Emerging Teacher	29.78%	249
Effective Teacher	54.31%	454
Teacher Leader	12.56%	105
	Answered	836



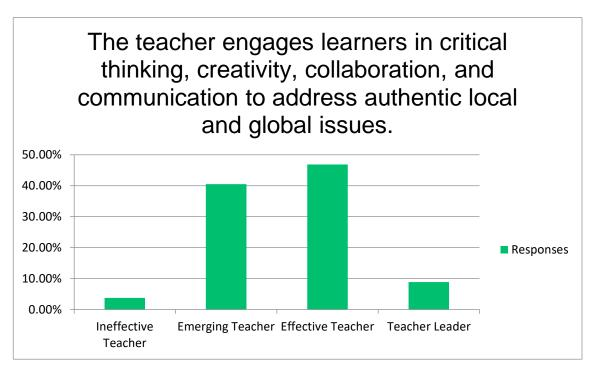
2017-2018 ALACTE Survey For Employers of New Teachers
The teacher understands the central concepts, tools of inquiry and structures
of the discipline(s) he or she teaches.

Answer Choices	Responses	
Ineffective Teacher	2.77%	23
Emerging Teacher	32.45%	269
Effective Teacher	54.04%	448
Teacher Leader	10.74%	89
	Answered	829



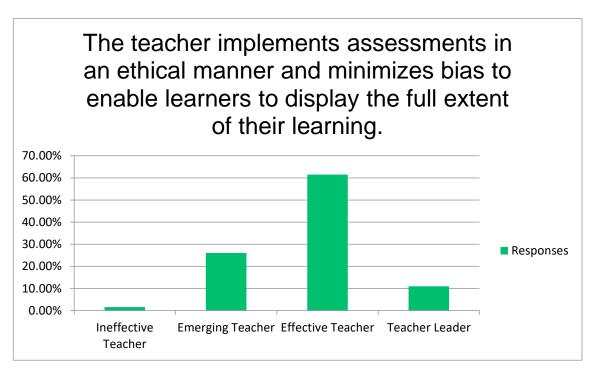
2017-2018 ALACTE Survey For Employers of New Teachers
The teacher engages learners in critical thinking, creativity, collaboration, and
communication to address authentic local and global issues.

Answer Choices	Responses	
Ineffective Teacher	3.73%	31
Emerging Teacher	40.50%	337
Effective Teacher	46.88%	390
Teacher Leader	8.89%	74
	Answered	832



2017-2018 ALACTE Survey For Employers of New Teachers The teacher implements assessments in an ethical manner and minimizes bias to enable learners to display the full extent of their learning.

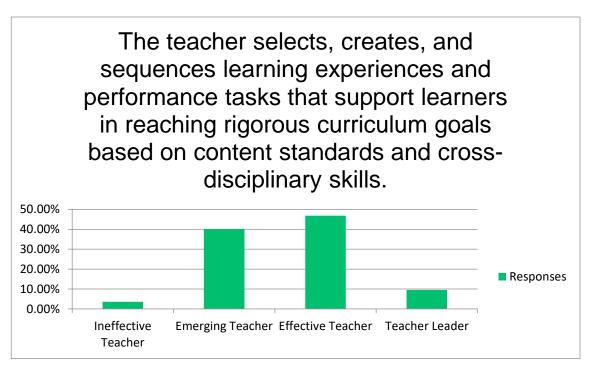
Answer Choices	Responses	
Ineffective Teacher	1.56%	13
Emerging Teacher	25.99%	216
Effective Teacher	61.49%	511
Teacher Leader	10.95%	91
	Answered	831



2017-2018 ALACTE Survey For Employers of New Teachers

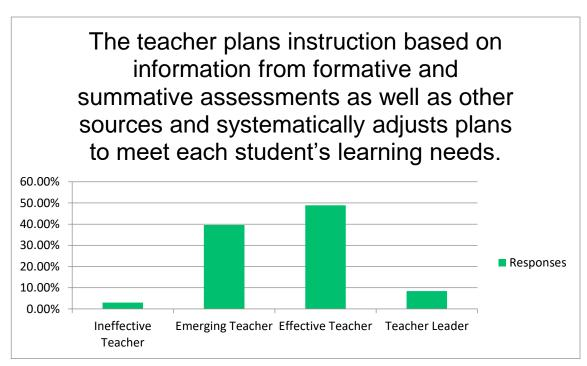
The teacher selects, creates, and sequences learning experiences and performance tasks that support learners in reaching rigorous curriculum goals based on content standards and cross-disciplinary skills.

Answer Choices	Responses	
Ineffective Teacher	3.61%	30
Emerging Teacher	40.07%	333
Effective Teacher	46.81%	389
Teacher Leader	9.51%	79
	Answered	831




2017-2018 ALACTE Survey For Employers of New Teachers
The teacher plans instruction based on information from formative and summative assessments as well as other sources and systematically adjusts plans to meet each student's learning needs.

Answer Choices	Responses	
Ineffective Teacher	3.01%	25
Emerging Teacher	39.64%	329
Effective Teacher	48.92%	406
Teacher Leader	8.43%	70
	Answered	830



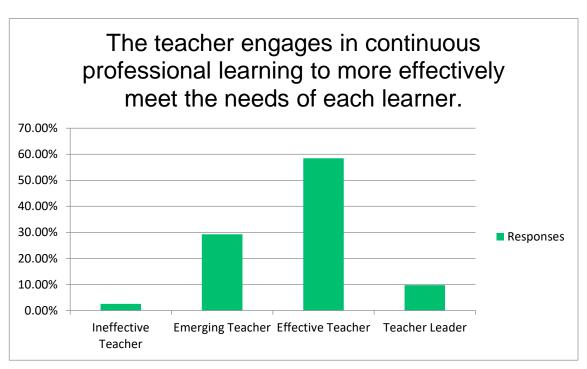
2017-2018 ALACTE Survey For Employers of New Teachers The teacher understands and uses a variety of instructional strategies and makes learning accessible to all learners.

Answer Choices	Responses	
Ineffective Teacher	2.78%	23
Emerging Teacher	31.72%	262
Effective Teacher	53.63%	443
Teacher Leader	11.86%	98
	Answered	826



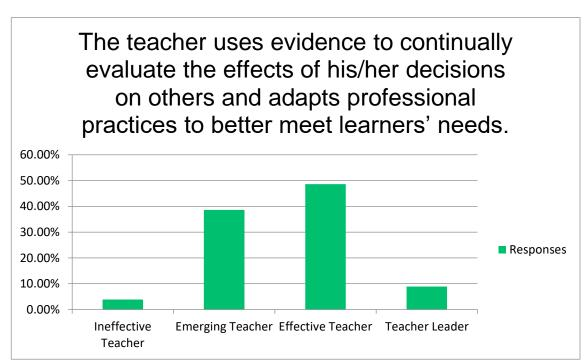
2017-2018 ALACTE Survey For Employers of New Teachers The teacher engages in continuous professional learning to more effectively meet the needs of each learner.

Answer Choices	Responses	
Ineffective Teacher	2.53%	21
Emerging Teacher	29.28%	243
Effective Teacher	58.43%	485
Teacher Leader	9.76%	81
	Answered	830



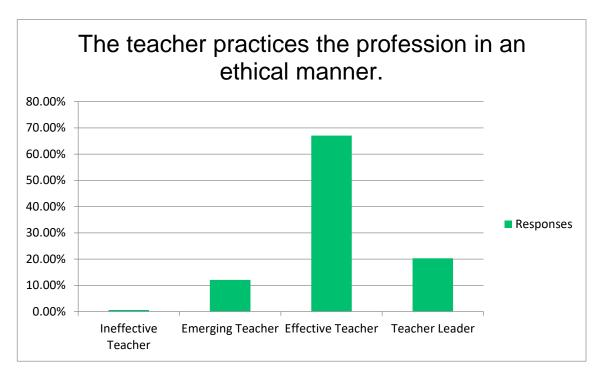
2017-2018 ALACTE Survey For Employers of New Teachers The teacher uses evidence to continually evaluate the effects of his/her decisions on others and adapts professional practices to better meet learners' needs.

Answer Choices	Responses	
Ineffective Teacher	3.85%	32
Emerging Teacher	38.63%	321
Effective Teacher	48.62%	404
Teacher Leader	8.90%	74
	Answered	831



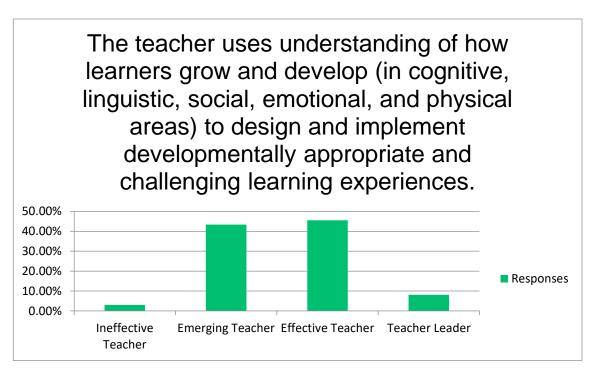
2017-2018 ALACTE Survey For Employers of New Teachers The teacher practices the profession in an ethical manner.

Answer Choices	Responses	
Ineffective Teacher	0.60%	5
Emerging Teacher	12.06%	100
Effective Teacher	67.07%	556
Teacher Leader	20.27%	168
	Answered	829



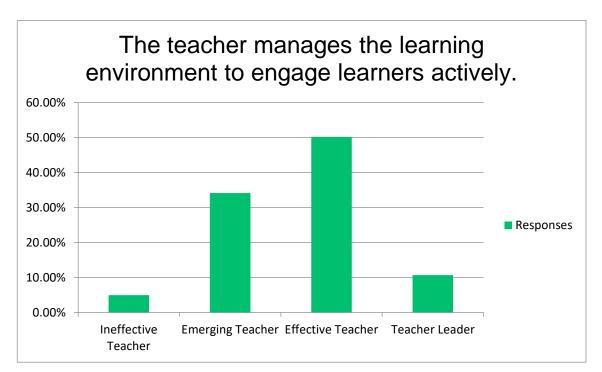
2017-2018 ALACTE Survey For Employers of New Teachers
The teacher uses understanding of how learners grow and develop
(in cognitive, linguistic, social, emotional, and physical areas) to design and implement developmentally appropriate and challenging learning experiences.

Answer Choices	Responses	
Ineffective Teacher	3.03%	25
Emerging Teacher	43.34%	358
Effective Teacher	45.52%	376
Teacher Leader	8.11%	67
	Answered	826



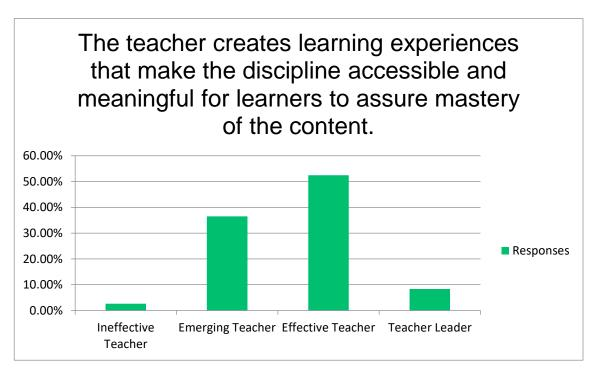
2017-2018 ALACTE Survey For Employers of New Teachers The teacher manages the learning environment to engage learners actively.

	0 0	
Answer Choices	Responses	
Ineffective Teacher	4.98%	41
Emerging Teacher	34.14%	281
Effective Teacher	50.18%	413
Teacher Leader	10.69%	88
	Answered	823



2017-2018 ALACTE Survey For Employers of New Teachers The teacher creates learning experiences that make the discipline accessible and meaningful for learners to assure mastery of the content.

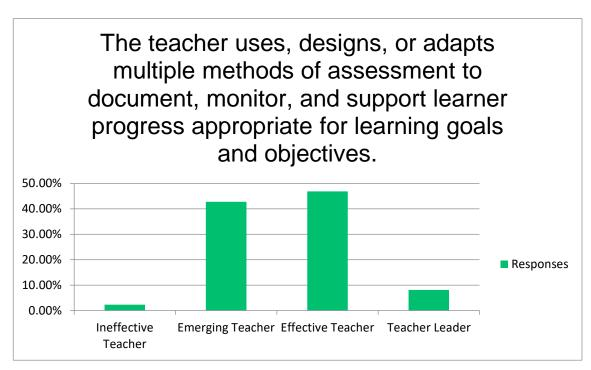
Answer Choices	Responses	
Ineffective Teacher	2.66%	22
Emerging Teacher	36.52%	302
Effective Teacher	52.48%	434
Teacher Leader	8.34%	69
	Answered	827



2017-2018 ALACTE Survey For Employers of New Teachers The teacher uses, designs, or adapts multiple methods of assessment to document,

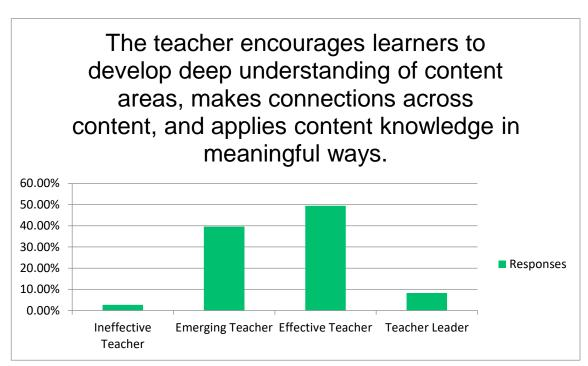
monitor, and support learner progress appropriate for learning goals and objectives.

Answer Choices	Responses	
Ineffective Teacher	2.29%	19
Emerging Teacher	42.77%	355
Effective Teacher	46.87%	389
Teacher Leader	8.07%	67
	Answered	830



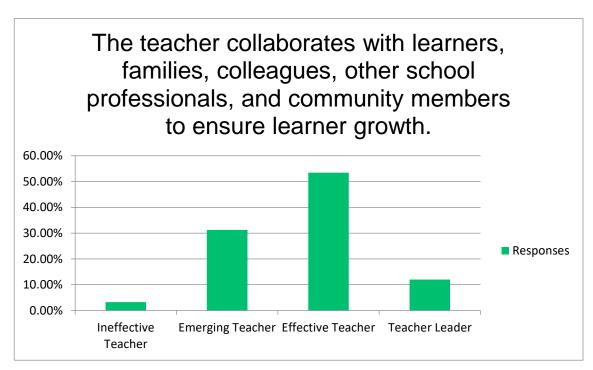
2017-2018 ALACTE Survey For Employers of New Teachers The teacher encourages learners to develop deep understanding of content areas, makes connections across content, and applies content knowledge in meaningful ways.

Answer Choices	Responses	
Ineffective Teacher	2.65%	22
Emerging Teacher	39.59%	329
Effective Teacher	49.46%	411
Teacher Leader	8.30%	69
	Answered	831



2017-2018 ALACTE Survey For Employers of New Teachers The teacher collaborates with learners, families, colleagues, other school professionals, and community members to ensure learner growth.

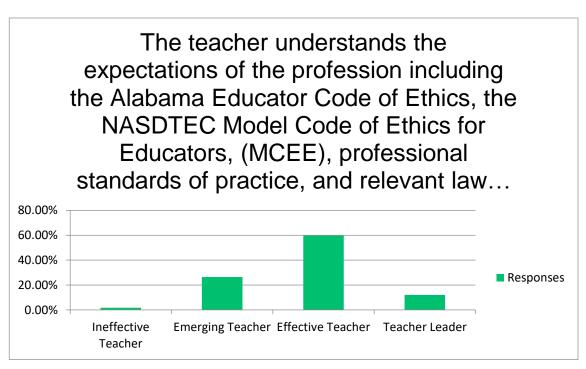
Answer Choices	Responses	
Ineffective Teacher	3.27%	27
Emerging Teacher	31.27%	258
Effective Teacher	53.45%	441
Teacher Leader	12.00%	99
	Answered	825



2017-2018 ALACTE Survey For Employers of New Teachers

The teacher understands the expectations of the profession including the Alabama Educator Code of Ethics, the NASDTEC Model Code of Ethics for Educators, (MCEE), professional standards of practice, and relevant law and policy.

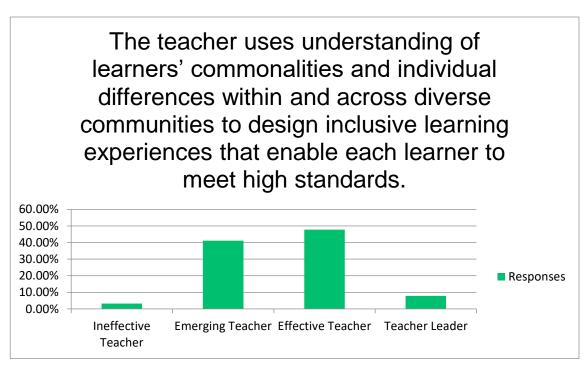
Answer Choices	Responses	
Ineffective Teacher	1.69%	14
Emerging Teacher	26.45%	219
Effective Teacher	59.78%	495
Teacher Leader	12.08%	100
	Answered	828



2017-2018 ALACTE Survey For Employers of New Teachers

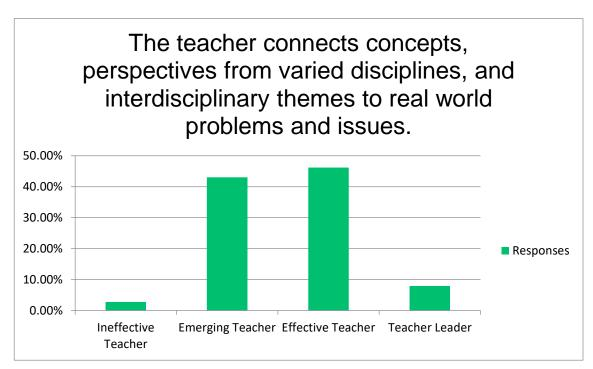
The teacher uses understanding of learners' commonalities and individual differences within and across diverse communities to design inclusive learning experiences that enable each learner to meet high standards.

Anguar Chainna	Doononoo	
Answer Choices	Responses	
Ineffective Teacher	3.26%	27
Emerging Teacher	41.13%	341
Effective Teacher	47.77%	396
Teacher Leader	7.84%	65
	Answered	829



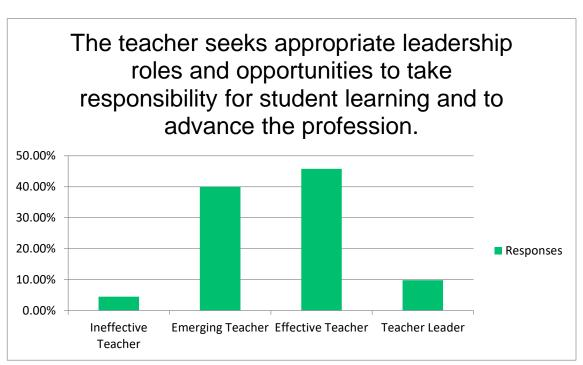
2017-2018 ALACTE Survey For Employers of New Teachers The teacher connects concepts, perspectives from varied disciplines, and interdisciplinary themes to real world problems and issues.

Answer Choices	Responses	
Ineffective Teacher	2.77%	23
Emerging Teacher	43.06%	357
Effective Teacher	46.20%	383
Teacher Leader	7.96%	66
	Answered	829



2017-2018 ALACTE Survey For Employers of New Teachers The teacher seeks appropriate leadership roles and opportunities to take responsibility for student learning and to advance the profession.

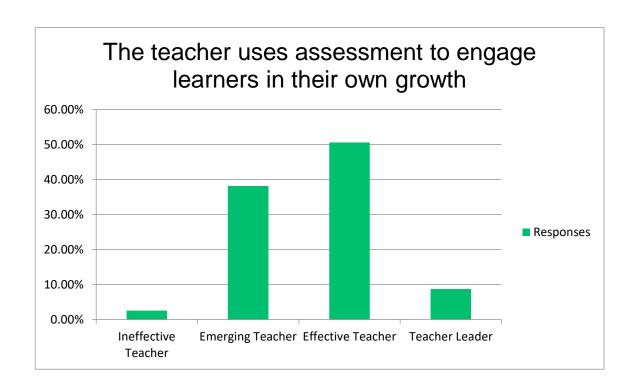
Answer Choices	Responses	
Ineffective Teacher	4.47%	37
Emerging Teacher	39.98%	331
Effective Teacher	45.77%	379
Teacher Leader	9.78%	81
	Answered	828



2017-2018 ALACTE Survey For Employers of New Teachers The teacher uses assessment to engage learners in their own growth

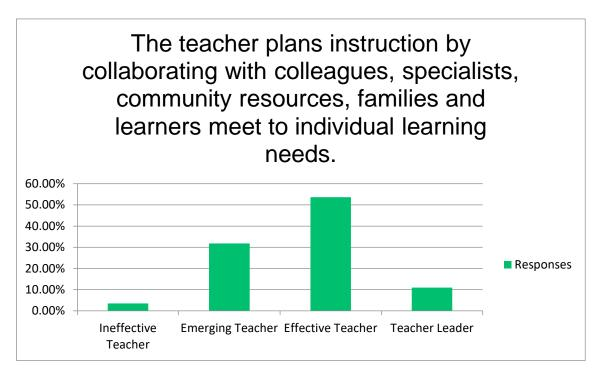
Answer Choices

Ineffective Teacher Emerging Teacher Effective Teacher Teacher Leader



2017-2018 ALACTE Survey For Employers of New Teachers The teacher plans instruction by collaborating with colleagues, specialists, community resources, families and learners meet to individual learning needs.


Answer Choices	Responses	
Ineffective Teacher	3.50%	29
Emerging Teacher	31.85%	264
Effective Teacher	53.68%	445
Teacher Leader	10.98%	91
	Answered	829



2017-2018 ALACTE Surve	ey For Emplo	yers o	f New																								
Teachers																											
The teacher has deep kr	nowledge of	curren	nt and	eme	erg	ing	sta	ate	niti	ati	ives	ar	ıd ı	orc	gr	an	ıs i	nc	lu	nib	g,	bu	t n	ot	lim	ite	d
to, the Alabama Readin	-														_					-							а
Learning Exchange (ALE	• •			_					-					S t	tuc	der	nts	St	at	ew	id	e (<i>I</i>	4C(CES	SS);		
RTI (Response to Instru		eir rel	ation	ship	to	stu	de	nt a	chie	ev e	eme	nt															1 1
Answer Choices	Responses	1																									
Ineffective Teacher	5.19%	43																									
Emerging Teacher	54.40%	451																									
Effective Teacher	34.62%	287																									
Teacher Leader	5.79%	48																									
	Answered	829																								Ī	
	Skipped	95								Ţ										Ī							
-,													_														
Ine	teacher	na	s a	ep)	Kr	O	W	lec	Ц	ge	C	T														
current	and em	nero	nino	st	a	te	ir	nit	iat	tiv	ve	s	aı	n	h				Ī								
		_	_																Ī								
progran			•									-			3												
Alaba	ıma Re	adir	na I	nit	ia	ati۱	/E	e (/	ΑF	श):	th	ne	,					ľ								
Alabam			_					•			,				,				ľ								
															y												
Initiativ	ve (AMS	SII)); A	ab	a	ım	а	L	ea	r	nir	าดู	J						Ī								
60.00%												_							ŀ								
50.00%																			ŀ								
40.00%		_																	-								
30.00%		_																	-			1	1				
20.00%															Re	spo	ons	es	ŀ				-				
10.00%																			-			+	-				
0.00% Ineffective	Emerging	Tancha	r Effo	tivo.	TΔ	ache	ır	Tα	cho	r I	and	or.	1						-				-				
Teacher	rineiging	reactic	LITE	LIVE	10	aciic	71	100	iciic		cau	-1							-				-				
		1	<u> </u>				1	_		1		1	, ,		1		1	ı	_	-	_	+	\dashv	+	+	+	
			++	+		$\vdash\vdash$	+	+		-	-						-	-	1	-	_	+	\dashv	+	+	+	
			$\vdash\vdash\vdash$	+			\perp	-		_												_					
1																	J		J		- 1		- 1				1 1


2017-2018 ALACTE Survey For Employers of New Teachers The teacher possesses knowledge of Alabama's state assessment system.

Answer Choices	Responses	
Ineffective Teacher	2.65%	22
Emerging Teacher	46.75%	388
Effective Teacher	43.98%	365
Teacher Leader	6.63%	55
	Answered	830



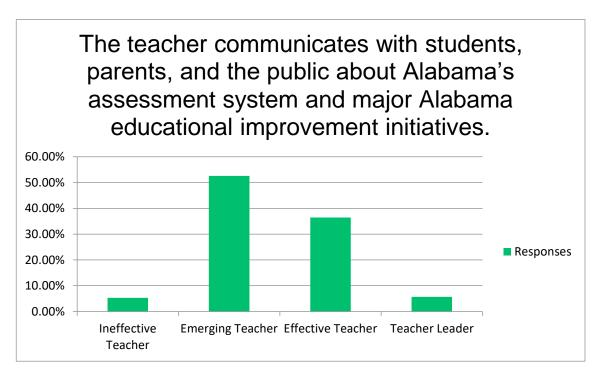
2017-2018 ALACTE Survey For Employers of New Teachers The teacher integrates Alabama-wide programs and initiatives into the curriculum and instructional processes.

Answer Choices	Responses	
Ineffective Teacher	3.40%	28
Emerging Teacher	46.90%	386
Effective Teacher	43.50%	358
Teacher Leader	6.20%	51
	Answered	823



2017-2018 ALACTE Survey For Employers of New Teachers The teacher communicates with students, parents, and the public about Alabama's assessment system and major Alabama educational improvement initiatives.

Answer Choices	Responses	
Ineffective Teacher	5.31%	44
Emerging Teacher	52.59%	436
Effective Teacher	36.43%	302
Teacher Leader	5.67%	47
	Answered	829



2017-2018 ALACTE Survey For Employers of New Teachers Please add any comments or feedback about the strengths and weaknesses of the teacher you are rating.

Answered	382
Skipped	542